




#### Euro Series 2023 Rd 2







Lenght m.1550 – Pole Position : Right

#### THE OFFICIALS DURING THE EVENT



#### Chairman of the Panel – Mr. Oronzo Di Bari

Technical Delegate

Mr. Mario Pacella Mr. Giuseppe Nunziante

Race Control

Mr . Alessandro Ferrari Mr. Marco Carlino



**OK - Race Distance** 

Heats12 LapsPrefinal13 LapsFinal17 Laps





# You must use <u>YOUR</u> Transponder during <u>each session</u>!! (Practice, Warm up, Heats and Races)



### **QUALIFYING PRACTICE SESSIONS**

In accordance to the timing, 1 Qualifying Practice session is scheduled. (06 MINUTES)

If a Driver stops in the Repairs Area or in the Servicing Park, it will be <u>final</u>. He/she shall not be allowed to start again.



# INFORMATION - RACE Sporting Regulation

• If a Driver starts from the Assembly Area after the intervention of a Mechanic, he will take the start from the back of the formation , irrispective of the number of the Formation Laps .

(Fia Karting - General Prescriptions-2023)

# **FORMATION LAP**

**RED LINE** 



No overtake from the Red Line to the Starting Area









No overtake from the Red Line to the Starting Area No tires warming from the Red Line to the Starting Area





Świsk

100

1.1












(NS) (NS) (NS) (NS) (NS)




**ŚWŚ**IX

# **START-LIGHTS**














#### **Time penalty-Starting procedure**

For driving out of the start corridor before the lights have been switched off

- Penalty of 3 seconds for partly crossing the corridor
- Penalty of 10 seconds for completely fetting out of the corridor

# Additional Formation Lap







# **REPAIR AREA**





# **REPAIR AREA OUT**



# SLOW SPEEDI Look in the Right Side

# **NEUTRALISATION** DURING A HEAT / RACE



#### NEUTRALISATION DURING A HEAT / RACE






ONE SINGLE LINE BEHIND THE LEADER SLOW SPEED NO OVERTAKE



#### YELLOW FLAG IMMOBILE – NO OVERTAKE 1 LAP TO RESTART

**GREEN FLAG** OVERTAKE AFTER CROSS THE FINISH LINE









# h) Each lap completed during the neutralisation will be counted as a racing lap.

i) If the race finishes during the neutralisation, the karts will take the chequered flag as usual, without being allowed to overtake.





# **RED FLAG**



# **RED FLAG**

With slow speed back to the Servicing Parc or Starting Area and STOP


# FLAGS & INFORMATION







#### FRONT FAIRING Out of position



#### FRONT FAIRING

The black flag with an orange disc will not be shown to a driver if his front fairing is no longer in the correct position.

If the judge of fact reports that the front fairing on one or more karts was no longer in the correct position when the "black and white chequered flag" was waved and the kart(s) concerned crossed the finish line, a time penalty of <u>05 seconds</u> will be imposed on the driver(s) concerned. <u>This time penalty is not susceptible to appeal.</u>





#### NO PRIVATE ON BOARD CAMERA

# WW.racingsteps.com

#### On kart and on the helmet is forbidden



### **UNDER INVESTIGATION**


- If the driver don't respect the Sporting Regulation
- If the driver have caused a collision
- If the driver don't respect flag signalling

The Race Control show the panel **UNDER INVESTIGATION** 





# • DURING PREFINAL & FINAL






#### OVERTAKING IS FORBIDDEN IN THE YELLOW AREA





SHOWS ONLY ONCE AND THE DRIVER MUST TO THE REPAIR IMMEDIATELY !



159



# INFORMATION

• In the case of a "WET RACE", the choice of tyres will be left to the appreciation of the Drivers; The Race Director reserving the right to use the Black Flag if the deems that a Driver's kart is fitted with the wrong set of tyres and that the Driver is too slow and dangerous for other Drivers. The use of "SLICK" tyres is therefore mandatory in any other case.



Only for the Final, starting grid on track Kart, Driver and Mechanic



## We wish you a very good weekend